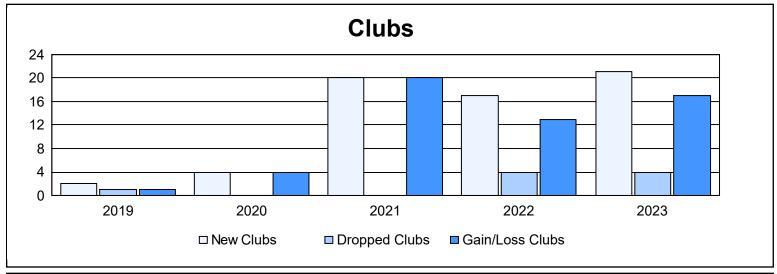
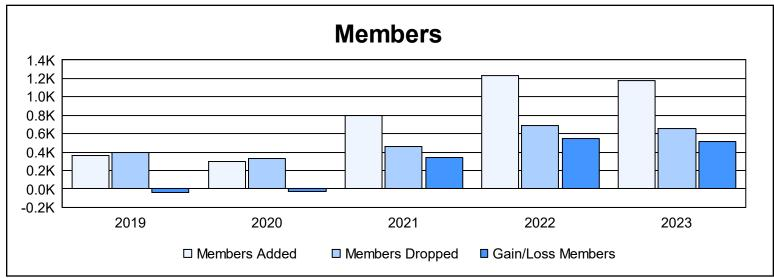
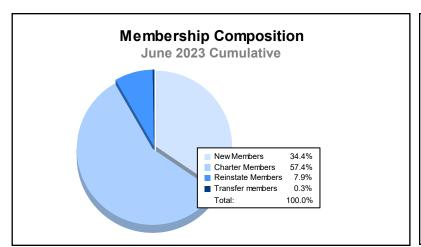
District 320 C

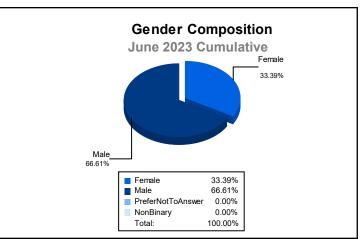
As of June 2023 Cumulative

Year	New Clubs	Dropped Clubs	Gain/ Loss Clubs	New Members	Charter Members	Reinstate Members	Transfer Members	Total Member Added	Total Members Dropped	Gain/ Loss Members
2018-2019	2	1	1	267	70	16	5	358	394	-36
2019-2020	4	0	4	187	91	11	8	297	325	-28
2020-2021	20	0	20	277	468	38	18	801	455	346
2021-2022	17	4	13	665	457	92	12	1,226	683	543
2022-2023	21	4	17	406	677	93	4	1,180	660	520
Average	13	2	11	360	353	50	9	772	503	269









MBR0065 Page 2 of 2 9/8/2023 4:14:09PM